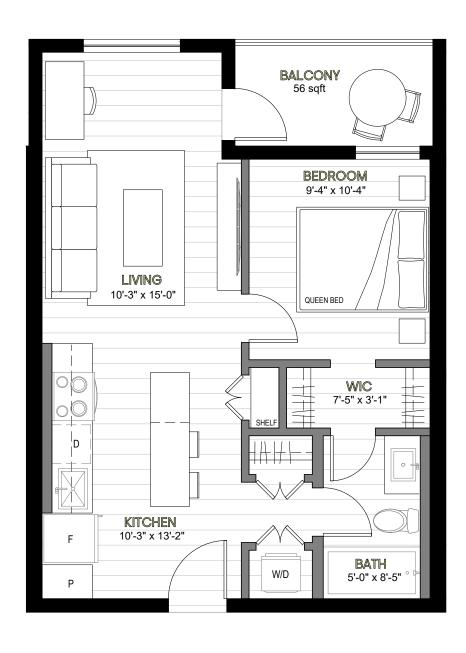


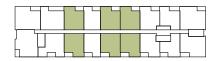
FLOORS 2-6 | 1 BED 1 BATH





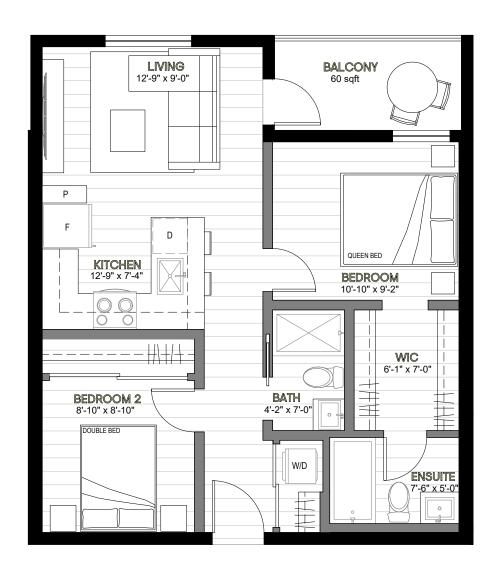






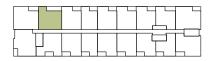
FLOORS 2-6 | 2 BED 2 BATH





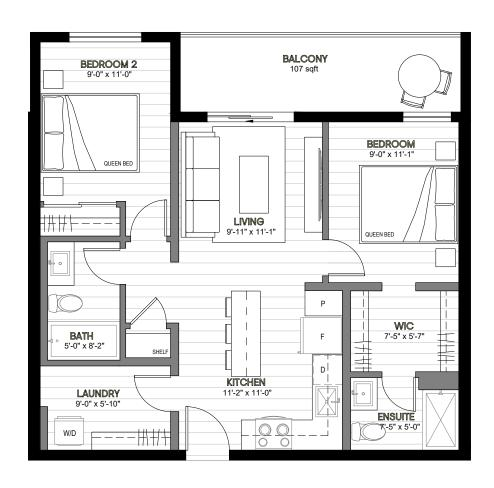






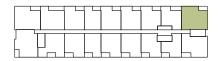
FLOORS 2-6 | 2 BED 2 BATH





D-T6 770 SQ.FT





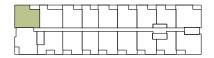
FLOORS 2-5 | 2 BED 2 BATH





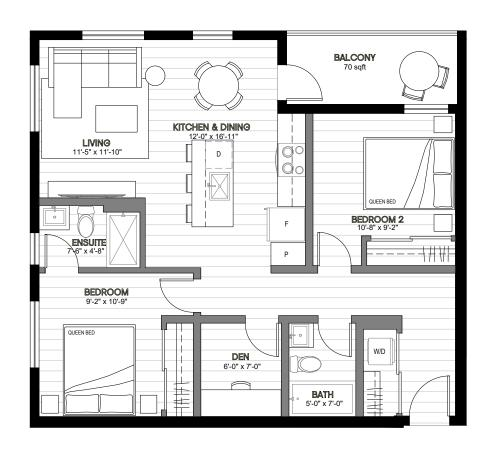






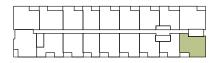
FLOORS 2-6 | 2 BED 2 BATH + DEN





D-T10 875 SQ.FT





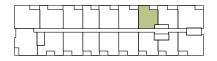
FLOORS 2-5 | 2 BED 2 BATH





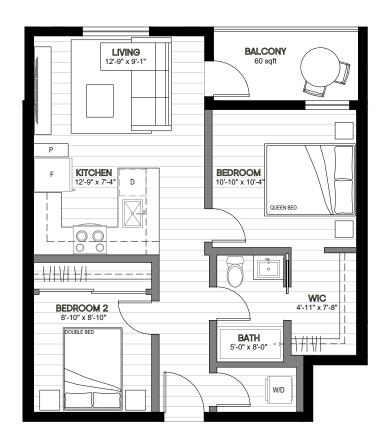
D-T11 811 SQ.FT





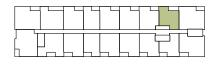
FLOORS 2-5 | 2 BED 1 BATH





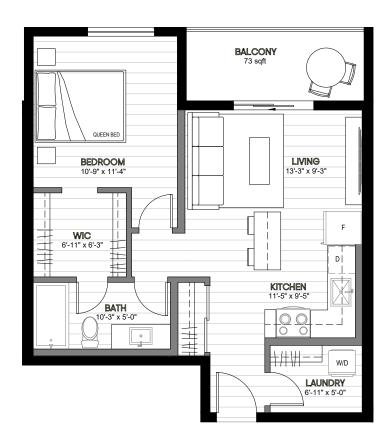






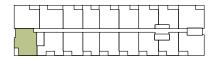
FLOORS 2-5 | 1 BED 1 BATH





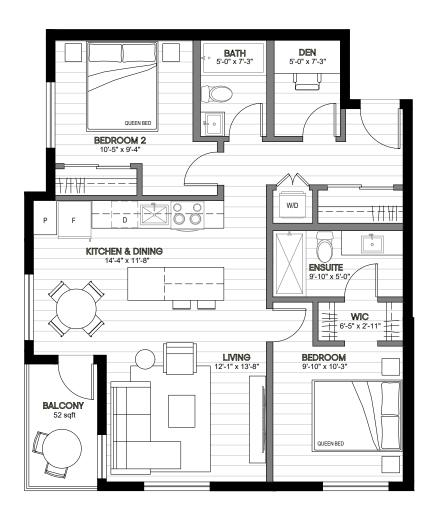






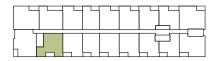
FLOORS 2-6 | 2 BED 2 BATH + DEN

EASTHILIS SE4









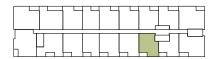
FLOORS 2-6 | 2 BED 2 BATH





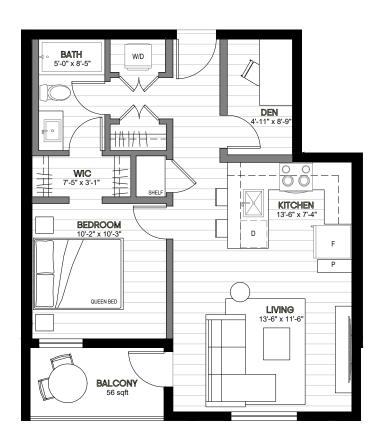
D-T18 763 SQ.FT





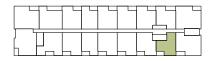
FLOORS 2-5 | 1 BED 1 BATH + DEN





D-T19 635 SQ.FT





FLOORS 2-5 | 1 BED 1 BATH



